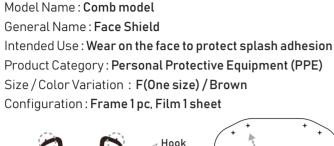
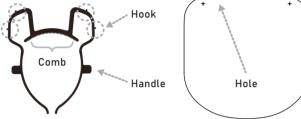
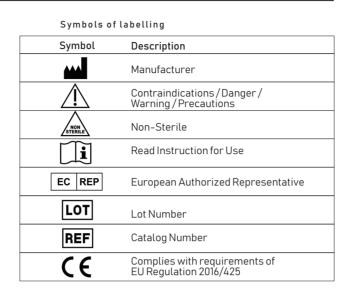


General Information



Product Name : StealthShield





How to Assemble

- 1) There is no distinction between 2 sides of the frame.
- 2) Fit the 4 holes of the film to the hooks of the frame respectively.
- 3) Make sure the hole pressed in properly and edge of the hole is flat.



Pinch the handles and put it on 4) the head by spreading it out a little.

- 5) Adjust the position.
- 6) When taking off the shield, use the handle; when putting away the shield, gently remove the film from the frame.



Warnings and Precautions

Don't use the shield if any component is damaged or disable to replace with new component. Single use or multiple uses by the same user when disinfected properly. This shield is supplied clean but NOT sterilized.

Reprocessing Instruction

In case of reuse, after preceding use, disinfect / sterilize in accordance with guidance provided by the CDC and EPA. (https://www.epa.gov/coronavirus/about-list-n-disinfectants-coronavirus-covid-19-0)

Alcohol-based disinfectant may cause cloudy white. Able to wash with detergent, rinse, and wipe off with a soft cloth.

Before reuse, inspect the frame and the film for damage, (cracks, deformation, impaired vision, or improper fit)

Technical & Safety Info.

ement At	tribution
aterial (Frame) po	lypropylene
aterial (Film) Po	olyethylene terephthalate
ases during combustion Al	dehyde gas
nition Temp (Frame) 13	0℃/266°F
nition Temp (Film) 30	0℃/572°F
isposal Method Fo	llow Local regulation
aterial (Frame) po aterial (Film) Po ases during combustion Al nition Temp (Frame) 131 nition Temp (Film) 30	olypropylene olyethylene terephthalate dehyde gas 0℃ / 266°F 10℃ / 572°F

Manufacturer Info. CHARMANT INC.

6-1 Kawasari-cho, Sabae-city, Fukui-pref. 916-8555 JAPAN Phone. 0120-180807(JP) / +1-973-867-2450 (US) medical@charmant.co.jp www.charmant.com

USE CASE





Clinic





Nursing

School





Barber







Transport

Deliverery





Restaurant



Shop



Reception

Meeting

Made in Japan

1883



